

2A, 40V - 60V Schottky Bridge Rectifier

FEATURES

- AEC-Q101 qualified available
- Schottky technology
- Ideal for automated placement
- High surge current capability
- Moisture sensitivity level: level 1, per J-STD-020
- RoHS Compliant
- Halogen-free according to IEC 61249-2-21

APPLICATIONS

- · Charging circuit
- Power over Ethernet
- Lighting application

MECHANICAL DATA

- Case: ABS
- Molding compound meets UL 94V-0 flammability rating
- Terminal: Matte tin plated leads, solderable per J-STD-002
- Meet JESD 201 class 2 whisker test
- Polarity: As marked
- Weight: 0.090g (approximately)

KEY PARAMETERS			
PARAMETER VALUE UN			
I _F	2	Α	
V_{RRM}	40 - 60	V	
I _{FSM}	50	Α	
T_{JMAX}	150	°C	
Package	ABS		
Configuration	Quad		

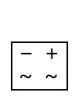


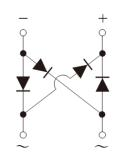






ABS





ABSOLUTE MAXIMUM RATINGS (T _A = 25°C unless otherwise noted)					
PARAMETER	SYMBOL	SBS24	SBS25	SBS26	UNIT
Marking code on the device		SBS24	SBS25	SBS26	
Repetitive peak reverse voltage	V_{RRM}	40	50	60	V
Reverse voltage, total rms value	$V_{R(RMS)}$	28	35	42	V
Forward current	I _F		2		А
Peak forward surge current, 8.3ms single half sine-wave superimposed on rated load	I _{FSM}	50		А	
Rating for fusing (t<8.3ms)	l ² t	10.37		A ² s	
Junction temperature	TJ		- 55 to +150		°C
Storage temperature	T _{STG}	- 55 to +150		°C	

Version: C2103





THERMAL PERFORMANCE			
PARAMETER	SYMBOL	TYP	UNIT
Junction-to-lead thermal resistance	R _{OJL}	30	°C/W
Junction-to-ambient thermal resistance	R _{OJA}	75	°C/W

ELECTRICAL SPECIFICATIONS (T _A = 25°C unless otherwise noted)						
PARAMETER		CONDITIONS	SYMBOL	TYP	MAX	UNIT
Forward voltage per diode ⁽¹⁾	SBS24 SBS25	I _F = 2A, T _J = 25°C	V _F	-	0.50	V
	SBS26			-	0.70	V
Reverse current @ rated V _R per diode ⁽²⁾	SBS24 SBS25	T _J = 25°C	I _R	-	100	μΑ
	SBS26			-	50	μA

Notes:

- 1. Pulse test with PW = 0.3ms
- 2. Pulse test with PW = 30ms

ORDERING INFORMATION			
ORDERING CODE ⁽¹⁾⁽²⁾	PACKAGE	PACKING	
SBS2x	ABS	5,000 / Tape & Reel	
SBS2xH	ABS	5,000 / Tape & Reel	

Notes:

- 1. "x" defines voltage from 40V(SBS24) to 60V(SBS26)
- 2. "H" means AEC-Q101 qualified

2 Version: C2103



CHARACTERISTICS CURVES

 $(T_A = 25^{\circ}C \text{ unless otherwise noted})$

Fig.1 Forward Current Derating Curve

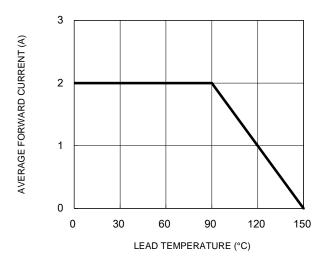


Fig.3 Typical Reverse Characteristics

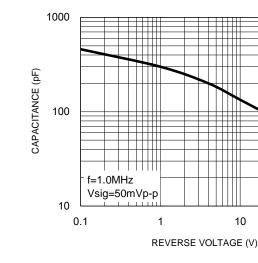
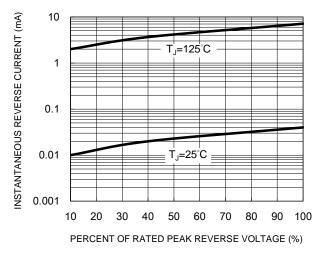


Fig.4 Typical Forward Characteristics

10

100

Fig.2 Typical Junction Capacitance



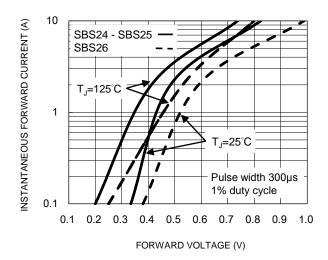
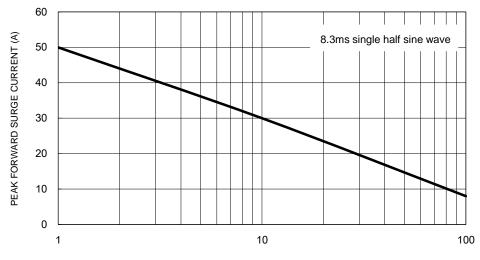
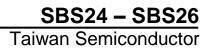


Fig.5 Maximum Non-Repetitive Forward Surge Current

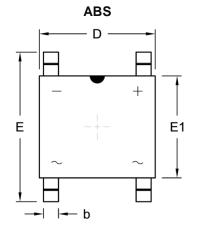


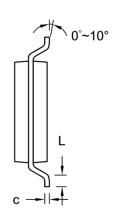
NUMBER OF CYCLES AT 60 Hz 3

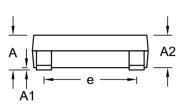




PACKAGE OUTLINE DIMENSIONS

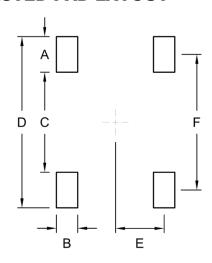







DIM.	Unit (mm)		Unit (nit (inch)	
Dilvi.	Min.	Max.	Min.	Max.	
Α	1.40	1.60	0.055	0.063	
A1	0.05	0.15	0.002	0.006	
A2	1.35	1.45	0.053	0.057	
b	0.60	0.70	0.024	0.028	
С	0.15	0.25	0.006	0.010	
D	4.90	5.10	0.193	0.201	
E	6.25	6.65	0.246	0.262	
E1	4.30	4.50	0.169	0.177	
е	3.90	4.10	0.154	0.161	
L	0.30	0.70	0.012	0.028	

SUGGESTED PAD LAYOUT



Symbol	Unit (mm)	Unit (inch)
Α	1.50	0.059
В	0.90	0.035
С	4.22	0.166
D	7.22	0.284
E	2.05	0.081
F	5.72	0.225

MARKING DIAGRAM



P/N = Marking Code YW = Date Code

F = Factory Code

Version: C2103 4



Taiwan Semiconductor

Notice

Specifications of the products displayed herein are subject to change without notice. TSC or anyone on its behalf, assumes no responsibility or liability for any errors or inaccuracies.

Purchasers are solely responsible for the choice, selection, and use of TSC products and TSC assumes no liability for application assistance or the design of Purchasers' products.

Information contained herein is intended to provide a product description only. No license, express or implied, to any intellectual property rights is granted by this document. Except as provided in TSC's terms and conditions of sale for such products, TSC assumes no liability whatsoever, and disclaims any express or implied warranty, relating to sale and/or use of TSC products including liability or warranties relating to fitness for a particular purpose, merchantability, or infringement of any patent, copyright, or other intellectual property right.

The products shown herein are not designed for use in medical, life-saving, or life-sustaining applications. Customers using or selling these products for use in such applications do so at their own risk and agree to fully indemnify TSC for any damages resulting from such improper use or sale.